

now! no.14

Friends of good taste love the solid, super adaptable range: basically clear and straightforward, now! no.14 also has a playful, extravagant side and some cleverly integrated features in store.

Planning notes

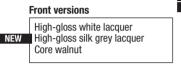
Lists of versions

System versions

White lacquer

Accent versions

Accent assembly unit 8R Carcase / front **Carcase versions** NEW Silk grey lacquer NEW



White lacquer / High-gloss white lacquer Silk grey lacquer / High-gloss silk grey lacquer Teal blue lacquer / High-gloss teal blue lacquer Ruby red lacquer / High-gloss ruby red lacquer

Glass bonnets of stained glass, rear wall of glass bonnets in carcase version. Colour combinations within individual units are not possible.

System versions

(Wall-) assembly units, lowboards, sideboards Carcase in carcase version



Open wall unit, wall shelves

grey lacquer or core walnut

Front in front version

Accent versions



Accent assembly unit 8R

Carcase and rear wall of the glass bonnet in white lacquer, silk grey lacquer, teal blue lacquer or ruby red lacquer

Front in high-gloss white lacquer, high-gloss silk grey lacquer,

high-gloss teal blue lacquer or high-gloss ruby red lacquer

Accent units open unit 8R, open wall unit 4R, wall shelves

White lacquer

NEW

Silk grey lacquer

Teal blue lacquer

Ruby red lacquer

Core walnut



Accent units open unit 8R, open wall unit 4R, wall shelves

Open unit 8R, open wall unit 4R and wall shelves in the versions white lacquer. silk grey lacquer, teal blue lacquer, ruby red lacquer or core walnut



Open wall unit and wall shelves in the versions white lacquer, silk





Changing versions:

In now! no.14 colour combinations within individual units are possible (exception: not possible with the accent versions of the assembly unit 8R type 38821 L and 38822 R). In this case please state the versions clearly and separately in the order! Please state all the versions clearly in the order!

Example:

Carcase in white lacquer

Optional cover shelf in core walnut

Doors in highaloss white lacquer

Drawers in core walnut

- hülsta-MagicClose: All wooden hinge-doors with hülsta-MagicClose (gentle closing)
- hülsta-SoftFlow: All drawers with auto pull-in feature with brake as fully pull-out units
- Since 1996, we are entitled to label all of our modular furniture and base frames with the strictly regulated "Blue Angel", which awards products that are low in emissions and especially environmentally friendly.



- Important notes on including lighting
 Remote control set for LED lamps
 IR repeater set for lowboards
- Flatscreen TV sizes overview
- Flap hinge
- Wall units
- Maximum loads - Quality of walls / assembly instructions

Planning notes

Planning assembly units and sideboards

Planning step 1

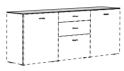


Choice of unit

Note:

Please state all the versions clearly in the order (see here the information on the previous page).



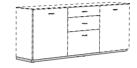


Choice of optional cover shelf

in the required version (can only be fitted on top of assembly units without a glass bonnet and sideboards)

Note: If assembly units are planned adjacently it is possible to include a full-length cover shelf.

Planning step 3



Choice of optional accessories such as:

- Glass shelf with LED lamps
- Plinth

Planning a lowboard

Planning step 1



Choice of unit

Note:

Please state all the versions clearly in the order (see here the information on the previous page).

Planning wall units

Planning step 1



Choice of unit

Note:

Wall units with door

Planning step 2

Choice of optional cover shelf

in the required version



Wall units with door

Please be sure to state the required handle position (optionally at the top or at the bottom on the door) when ordering wall units with door.

Planning step 3



Choice of optional accessories such as:

- Glass bonnet
- Legs (set of 5)
- Plinth
- LED light strip

Planning step 2



Choice of optional accessories such as: - Glass shelf with LED lamps

Planning a bedroom

Please state all the versions clearly in the order

(see here the information on the previous page).

Choice of bedroom furniture

You will find the wardrobes and functional and high-quality wardrobe interior fittings, beds and ancillary units as well as base frames and mattresses in the separate now! wardrobes and now! sleeping type lists.

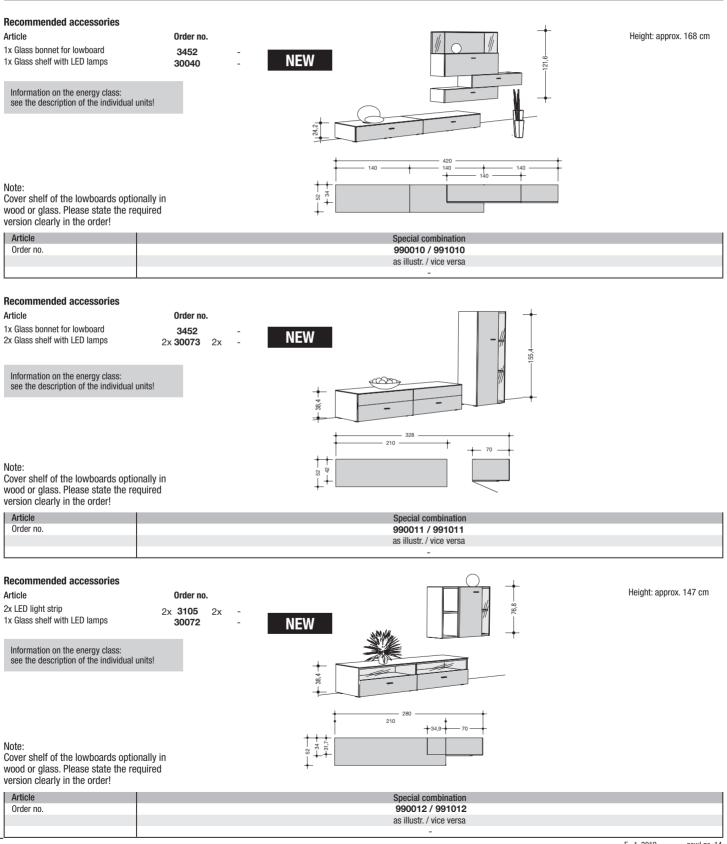
Carcase versions Front versions White lacquer High-gloss white lacquer NEW Silk grey lacquer NEW High-gloss silk grey lacquer Core walnut

Special combinations

F

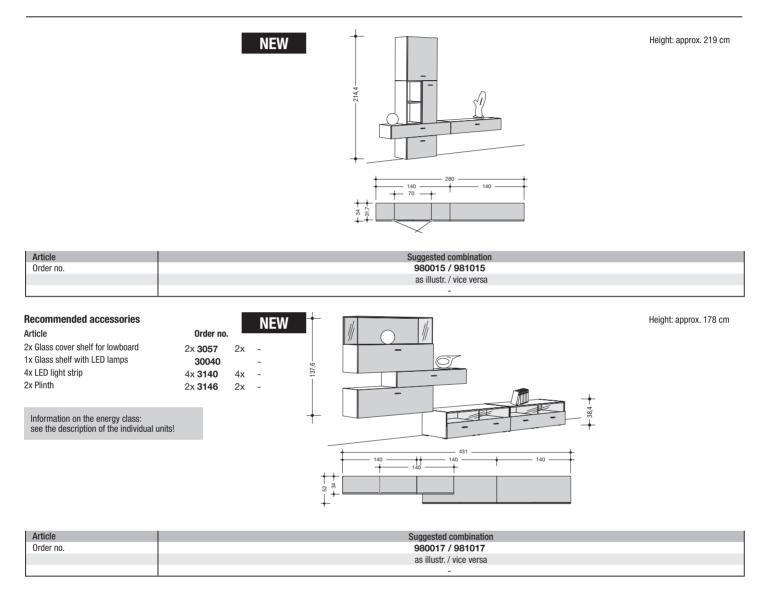
4

Special combinations are arrangements that are reduced in price. This price advantage is only available when the arrangement is ordered exactly as described. The special combinations can be enhanced by including accessories. These are charged extra.

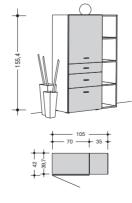


Suggested combinations

As an alternative to planning an individual unit from the complete range there is the possibility of choosing from specially suggested combinations. This eases planning. Incorporating accessories can enhance the suggested combinations. These are charged extra.



NEW



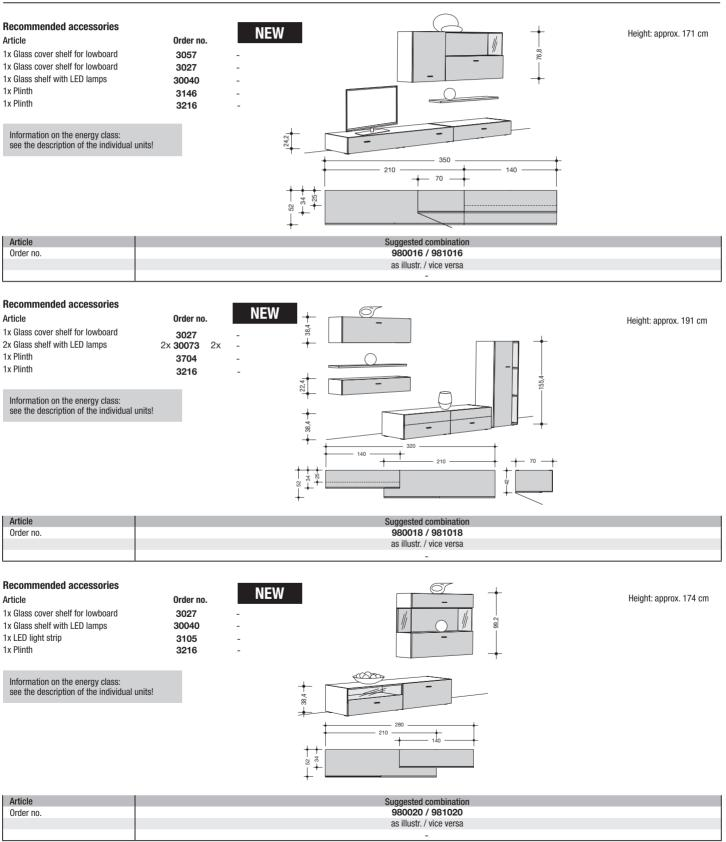
Article	Suggested combination
Order no.	980019 / 981019
	as illustr. / vice versa
	-



Suggested combinations

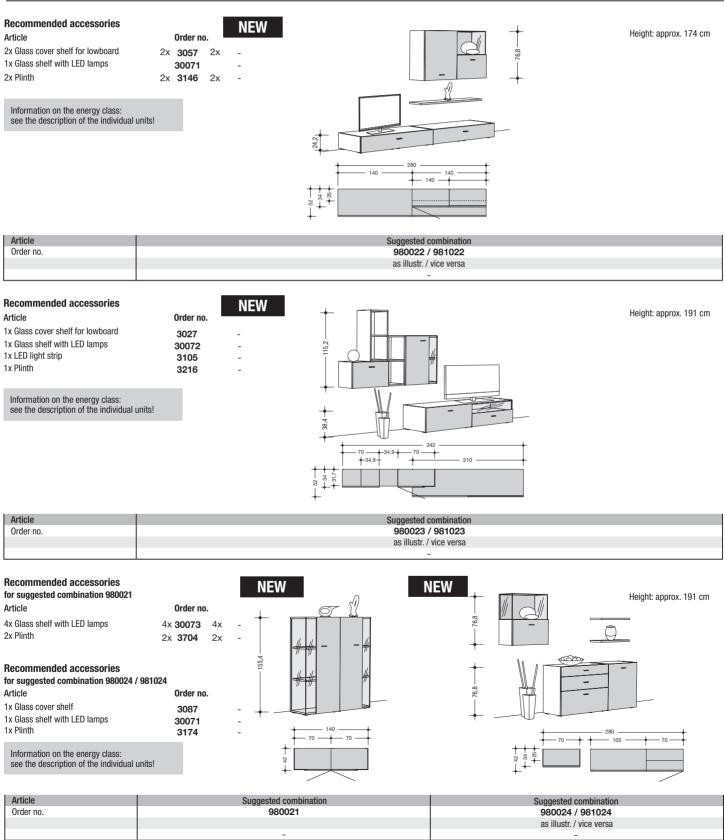
F

As an alternative to planning an individual unit from the complete range there is the possibility of choosing from specially suggested combinations. This eases planning. Incorporating accessories can enhance the suggested combinations. These are charged extra.



Suggested combinations

As an alternative to planning an individual unit from the complete range there is the possibility of choosing from specially suggested combinations. This eases planning. Incorporating accessories can enhance the suggested combinations. These are charged extra.



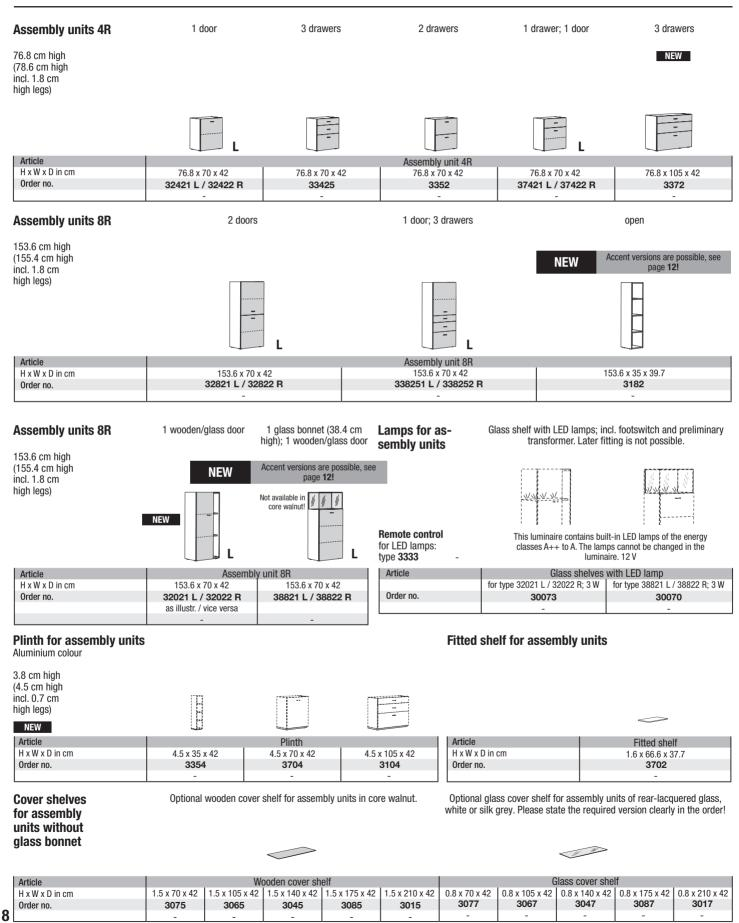
7

 Carcase versions
 Front versions

 White lacquer
 High-gloss white lacquer

 NEW
 Silk grey lacquer

 NEW
 Core walnut



F

E 1.2019 now! no. 14

• • • made in germany

9

Lowboards 1R	1 flap	1 flap	Lowboards 2R		lap with tre partition	2 flaps
22.4 cm high			38.4 cm high	_		
24.2 cm high	Usable inside dims. per com-	Usable inside dims. outer (inner)	(40.2 cm high		NEW	NEW
ncl. 1.8 cm	partment: Height: 18.5 cm	compartments: Height: 18.5 cm	incl. 1.8 cm		dims. behind flap per	
ligh legs)	Width: 67.4 cm	Height: 18.5 cm Width: 44.8 cm (55.7 cm)	high legs)	compartment: Height: 34.5 c		Height: 34.5 cm
- • /	Depth: 44.8 cm	Depth: 44.8 cm		Width: 67.3 cr	n	Width: 101.7 cm Depth: 44.8 cm
nfrared repeater set			Infrared repeater s	Depth: 44.8 cr	n	
or lowboards:			for lowboards:	\sim	÷	
ype 7777 -	*		type 7777	- 🔍		
Article	Lowboa	ard 1R	Article		Lowh	oard 2R
H x W x D in cm	22.4 x 140 x 52	22.4 x 210 x 52	H x W x D in cm	38.4	x 140 x 52	38.4 x 210 x 52
Order no.	3442	3412	Order no.		31403	32104
	-	-			-	-
owboards 2R	1 drawer with wooder glass front and split dra			2 drawers with split-look front		ver with wooden/glass fr rawer with split look fror
38.4 cm high	frame					
40.2 cm high	NIT M		A/	NEW/		NEW
ncl. 1.8 cm	NEW	NE		NEW		NEW
igh legs)	Usable inside dims. behind glas			Usable inside dims. of top com-		ble inside dims. of top compart-
/	front per compartment: Height: 16.0 cm	front per compartm Height: 16.0 cm	IGHL.	partments behind wooden front p compartment:	fron	ts behind glass resp. wooden t:
	Width: 67.3 cm	Width: 102.3 cm		Height: 16.0 cm	Heig	ht: 16.0 cm
afrarad rangeter ant	Depth: 44.8 cm	Depth: 44.8 cm		Width: 102.3 cm		th: 102.3 cm
nfrared repeater set				Depth: 44.8 cm	Deb	th: 44.8 cm
or lowboards:	1	-+				
ype 7777 -						
Article			Lowboard			
H x W x D in cm	38.4 x 140 x 52	38.4 x 2		38.4 x 210 x 52		38.4 x 210 x 52
Order no.	31402	321	02	32103		321061 / 321062
				-		as illustr. / vice versa -
			I		I	
.owboards 2R	1 drawer with wooden/ glass front; 1 flap		s for lowboards			the glass section of woo
	giado nom, i nap		and a state of the	algee fronter incl. fo		pliminary transformer !
			vooden/glass	glass fronts; incl. fo		eliminary transformer. L
	Usable inside dims. behind glass fror		vooden/glass	glass fronts; incl. fo	fitting is pos	
40.2 cm high	Height: 16.0 cm		vooden/glass	glass fronts; incl. fo		
40.2 cm high ncl. 1.8 cm		nt: front	_	glass fronts; incl. fo		
40.2 cm high ncl. 1.8 cm	Height: 16.0 cm Width: 102.3 cm Depth: 44.8 cm		_	glass fronts; incl. fo		
38.4 cm high 40.2 cm high ncl. 1.8 cm high legs)	Height: 16.0 cm Width: 102.3 cm Depth: 44.8 cm Usable inside dims. behind flap:	nt: front	_	glass fronts; incl. fo	fitting is pos	
40.2 cm hỉgh ncl. 1.8 cm ìigh legs)	Height: 16.0 cm Width: 102.3 cm Depth: 44.8 cm Usable inside dims. behind flap: Height: 34.5 cm Width: 102.3 cm	n: front NEW	1	glass fronts; incl. fo	fitting is pos	
40.2 cm hỉgh ncl. 1.8 cm nigh legs) nfrared repeater set	Height: 16.0 cm Width: 102.3 cm Depth: 44.8 cm Usable inside dims. behind flap: Height: 34.5 cm	n: front NEW Remote	control	-	fitting is pos	
40.2 cm hǐgh ncl. 1.8 cm nigh legs) nfrared repeater set or lowboards:	Height: 16.0 cm Width: 102.3 cm Depth: 44.8 cm Usable inside dims. behind flap: Height: 34.5 cm Width: 102.3 cm	nt: front NEW Remote for LED	control lamps:	This luminaire	fitting is pos	sible. ED lamps of the energy not be changed in the
40.2 cm hīgh ncl. 1.8 cm ligh legs) nfrared repeater set or lowboards:	Height: 16.0 cm Width: 102.3 cm Depth: 44.8 cm Usable inside dims. behind flap: Height: 34.5 cm Width: 102.3 cm	n: front NEW Remote	control lamps:	This luminaire	fitting is pos	sible. ED lamps of the energy not be changed in the
40.2 cm hīgh ncl. 1.8 cm ligh legs) nfrared repeater set or lowboards:	Height: 16.0 cm Width: 102.3 cm Depth: 44.8 cm Usable inside dims. behind flap: Height: 34.5 cm Width: 102.3 cm	nt: front NEW Remote for LED	control lamps: 33 -	This luminaire classes A++ t	fitting is pos	sible. ED lamps of the energy not be changed in the
40.2 cm high ncl. 1.8 cm ligh legs) nfrared repeater set or lowboards: ype 7777 -	Height: 16.0 cm Width: 102.3 cm Depth: 44.8 cm Usable inside dims. behind flap: Height: 34.5 cm Width: 102.3 cm Depth: 44.8 cm	nt: front NEW Remote for LED type 333	control lamps: 33 -	This luminaire classes A++ t	fitting is pos	sible. ED lamps of the energy mot be changed in the 2 V
IO.2 cm high II.1.8 cm Igh legs) Ifrared repeater set or lowboards: Ipe 7777 - Article H x W x D in cm	Height: 16.0 cm Width: 102.3 cm Depth: 44.8 cm Usable inside dims. behind flap: Height: 34.5 cm Width: 102.3 cm Depth: 44.8 cm	nt: front NEW Remote for LED type 333	control lamps: 33 -	This luminaire classes A++ t LED light str	fitting is pos	Sible. ED lamps of the energy not be changed in the 2 V S behind glass front
40.2 cm high ncl. 1.8 cm high legs) nfrared repeater set or lowboards: ype 7777 - Article	Height: 16.0 cm Width: 102.3 cm Depth: 44.8 cm Usable inside dims. behind flap: Height: 34.5 cm Width: 102.3 cm Depth: 44.8 cm Lowboard 2R 38.4 x 210 x 52 3461 / 3462 as illustr. / vice versa	nt: front NEW Remote for LED type 333 Article	control lamps: 33 -	This luminaire classes A++ t LED light str for 70 cm wide glass fro	fitting is pos	Sible. ED lamps of the energy not be changed in the 2 V S behind glass front or 105 cm wide glass front, 4.6
40.2 cm high ncl. 1.8 cm high legs) nfrared repeater set or lowboards: ype 7777 - Article H x W x D in cm Order no.	Height: 16.0 cm Width: 102.3 cm Depth: 44.8 cm Usable inside dims. behind flap: Height: 34.5 cm Width: 102.3 cm Depth: 44.8 cm Lowboard 2R 38.4 x 210 x 52 3461 / 3462	nt: front NEW Remote for LED type 333 Article Order n	control lamps: 33 -	This luminaire classes A++ t LED light str for 70 cm wide glass for 3140	fitting is pos	ED lamps of the energy not be changed in the 2 V s behind glass front or 105 cm wide glass front, 4.6 3105 Usable inside dims.
40.2 cm high ncl. 1.8 cm high legs) nfrared repeater set or lowboards: ype 7777 - Article H x W x D in cm Order no. Plinth for lowboards	Height: 16.0 cm Width: 102.3 cm Depth: 44.8 cm Usable inside dims. behind flap: Height: 34.5 cm Width: 102.3 cm Depth: 44.8 cm Lowboard 2R 38.4 x 210 x 52 3461 / 3462 as illustr. / vice versa	nt: front NEW Remote for LED type 333 Article Order n	control lamps: 33 -	This luminaire classes A++ t LED light str for 70 cm wide glass for 3140	fitting is pos	ED lamps of the energy mot be changed in the 2 V s behind glass front or 105 cm wide glass front, 4.6 3105 Usable inside dims. per compartment:
40.2 cm high ncl. 1.8 cm igh legs) nfrared repeater set or lowboards: /pe 7777 - Article H x W x D in cm Order no. Plinth for lowboards	Height: 16.0 cm Width: 102.3 cm Depth: 44.8 cm Usable inside dims. behind flap: Height: 34.5 cm Width: 102.3 cm Depth: 44.8 cm Lowboard 2R 38.4 x 210 x 52 3461 / 3462 as illustr. / vice versa	nt: front NEW Remote for LED type 333 Article Order n	control lamps: 33 -	This luminaire classes A++ t LED light str for 70 cm wide glass for 3140	fitting is pos	ED lamps of the energy not be changed in the 2 V s behind glass front or 105 cm wide glass front, 4.6 3105 Usable inside dims. per compartment: Height: 15.2 cm
40.2 cm high hcl. 1.8 cm igh legs) nfrared repeater set or lowboards: ype 7777 - Article H x W x D in cm Order no. Plinth for lowboards Juminium colour	Height: 16.0 cm Width: 102.3 cm Depth: 44.8 cm Usable inside dims. behind flap: Height: 34.5 cm Width: 102.3 cm Depth: 44.8 cm Lowboard 2R 38.4 x 210 x 52 3461 / 3462 as illustr. / vice versa	nt: front NEW Remote for LED type 333 Article Order n	control lamps: 33 -	This luminaire classes A++ t LED light str for 70 cm wide glass for 3140	fitting is pos	ED lamps of the energy not be changed in the 2 V s behind glass front or 105 cm wide glass front, 4.6 3105 Usable inside dims. per compartment: Height: 15.2 cm Width: 68.7 cm
40.2 cm high hcl. 1.8 cm igh legs) hfrared repeater set or lowboards: ype 7777 - Article H x W x D in cm Order no. Plinth for lowboards Juminium colour 8.8 cm high	Height: 16.0 cm Width: 102.3 cm Depth: 44.8 cm Usable inside dims. behind flap: Height: 34.5 cm Width: 102.3 cm Depth: 44.8 cm Lowboard 2R 38.4 x 210 x 52 3461 / 3462 as illustr. / vice versa	nt: front NEW Remote for LED type 333 Article Order n	control lamps: 33 -	This luminaire classes A++ t for 70 cm vide glass fro 3140 - nss bonnet	fitting is pos	ED lamps of the energy not be changed in the 2 V s behind glass front or 105 cm wide glass front, 4.6 3105
40.2 cm high ncl. 1.8 cm high legs) nfrared repeater set or lowboards: ype 7777 - Article H x W x D in cm Order no. Plinth for lowboards Numinium colour 8.8 cm high 4.5 cm high	Height: 16.0 cm Width: 102.3 cm Depth: 44.8 cm Usable inside dims. behind flap: Height: 34.5 cm Width: 102.3 cm Depth: 44.8 cm Lowboard 2R 38.4 x 210 x 52 3461 / 3462 as illustr. / vice versa	nt: front NEW Remote for LED type 333 Article Order n	control lamps: 33 -	This luminaire classes A++ t for 70 cm vide glass fro 3140 - nss bonnet	fitting is pos	ED lamps of the energy not be changed in the 2 V s behind glass front or 105 cm wide glass front, 4.6 3105 Usable inside dims. per compartment: Height: 15.2 cm Width: 68.7 cm
40.2 cm high ncl. 1.8 cm high legs) nfrared repeater set or lowboards: ype 7777 - Article H x W x D in cm Order no. Plinth for lowboards Auminium colour 8.8 cm high 4.5 cm high ncl. 0.7 cm	Height: 16.0 cm Width: 102.3 cm Depth: 44.8 cm Usable inside dims. behind flap: Height: 34.5 cm Width: 102.3 cm Depth: 44.8 cm Lowboard 2R 38.4 x 210 x 52 3461 / 3462 as illustr. / vice versa	nt: front NEW Remote for LED type 333 Article Order n	control lamps: 33 -	This luminaire classes A++ t for 70 cm wide glass fro 3140 	fitting is pos	ED lamps of the energy not be changed in the 2 V s behind glass front or 105 cm wide glass front, 4.6 3105
40.2 cm high hcl. 1.8 cm igh legs) hfrared repeater set or lowboards: ype 7777 - Article H x W x D in cm Order no. Plinth for lowboards luminium colour .8 cm high 4.5 cm high hcl. 0.7 cm igh legs)	Height: 16.0 cm Width: 102.3 cm Depth: 44.8 cm Usable inside dims. behind flap: Height: 34.5 cm Width: 102.3 cm Depth: 44.8 cm Lowboard 2R 38.4 x 210 x 52 3461 / 3462 as illustr. / vice versa	nt: front NEW Remote for LED type 333 Article Order n	control lamps: 33 -	This luminaire classes A++ t for 70 cm vide glass fro 3140 - nss bonnet	fitting is pos	ED lamps of the energy not be changed in the 2 V s behind glass front or 105 cm wide glass front, 4.6 3105
40.2 cm high hcl. 1.8 cm igh legs) hfrared repeater set or lowboards: ype 7777 - Article H x W x D in cm Order no. Plinth for lowboards Juminium colour 4.8 cm high 4.5 cm high hcl. 0.7 cm igh legs)	Height: 16.0 cm Width: 102.3 cm Depth: 44.8 cm Usable inside dims. behind flap: Height: 34.5 cm Width: 102.3 cm Depth: 44.8 cm Lowboard 2R 38.4 x 210 x 52 3461 / 3462 as illustr. / vice versa	nt: front NEW Remote for LED type 333 Article Order n	control lamps: 33 -	This luminaire classes A++ t for 70 cm wide glass fro 3140 	fitting is pos	ED lamps of the energy not be changed in the 2 V s behind glass front or 105 cm wide glass front, 4.6 3105
40.2 cm high ncl. 1.8 cm high legs) nfrared repeater set or lowboards: ype 7777 - Article H x W x D in cm Order no. Plinth for lowboards Numinium colour 8.8 cm high	Height: 16.0 cm Width: 102.3 cm Depth: 44.8 cm Usable inside dims. behind flap: Height: 34.5 cm Width: 102.3 cm Depth: 44.8 cm Lowboard 2R 38.4 x 210 x 52 3461 / 3462 as illustr. / vice versa	nt: front NEW Remote for LED type 333 Article Order n	control lamps: 33 -	This luminaire classes A++ to for 70 cm wide glass for 3140 	fitting is pos	ED lamps of the energy not be changed in the 2 V s behind glass front or 105 cm wide glass front, 4.6 3105
40.2 cm high hcl. 1.8 cm igh legs) hfrared repeater set or lowboards: /pe 7777 - Article H x W x D in cm Order no. Plinth for lowboards luminium colour .8 cm high 4.5 cm high hcl. 0.7 cm igh legs) NEW Article	Height 16.0 cm Width: 102.3 cm Depth: 44.8 cm Usable inside dims. behind flap: Height: 34.5 cm Width: 102.3 cm Depth: 44.8 cm Lowboard 2R 38.4 x 210 x 52 3461 / 3462 as illustr. / vice versa	nt: front NEW Remote for LED type 33: Article Order 1 Legs f	control lamps: 33 -	This luminaire classes A++ t for 70 cm wide glass fro 3140 	fitting is pos	ED lamps of the energy not be changed in the 2V s behind glass front or 105 cm wide glass front, 4.6 3105 Usable inside dims. per compartment: Height: 15.2 cm Width: 68.7 cm Depth: 37.2 cm Max. load: 60 kg
40.2 cm high hcl. 1.8 cm igh legs) hfrared repeater set or lowboards: ype 7777 - Article H x W x D in cm Order no. Plinth for lowboards luminium colour .8 cm high 4.5 cm high hcl. 0.7 cm igh legs) NEW Article H x W x D in cm	Height: 16.0 cm Width: 102.3 cm Depth: 44.8 cm Usable inside dims. behind flap: Height: 34.5 cm Width: 102.3 cm Depth: 44.8 cm Lowboard 2R 38.4 x 210 x 52 3461 / 3462 as illustr. / vice versa - - Plinth 4.5 x 140 x 52 4.5 x 2	nt: front NEW Remote for LED type 33: Article Order 1 Legs f	control lamps: 33 - no. for lowboards, gla	This luminaire classes A++ t for 70 cm wide glass fro 3140 140 140 140 140 140 140 140 140 140 140 140 140 140 140 140 140 140 140 140 140 140 140 140 140 140 140 140 140 140 140 140 140 140 140 140 140 140 140 140 140 140 140 140 140 140 140 140 140 140 140 140 140 140 140 140 140 140 140 140 140 140 140 140 140 140 140 140 140 140 140 140 140 140 140 140 140 140 140 140 140 140 140 140 140 140 140 140 140 140 140 140 140 140 140 140 140 140 140 140 140 140 140 140 140 140 140 140 140 140 140 140 140 140 140 140 140 140 140 140 140 140 140 140 140 140 140 140 140 140 140 140 140 140 140 140 140 140 140 140 140 140 140 140 140 140 140 140 140 140 140 140 140 140 140 140 140 140 140 140 140 140 140 140 140 140 140 140 140 140 140 140 140 140 140 140 140 140 140140 140140140140140140140140	fitting is pos	ED lamps of the energy not be changed in the 2 V s behind glass front or 105 cm wide glass front, 4.6 3105 Usable inside dims. per compartment: Height: 15.2 cm Width: 68.7 cm Depth: 37.2 cm Max. load: 60 kg Glass bonnet
40.2 cm high ncl. 1.8 cm high legs) nfrared repeater set or lowboards: ype 7777 - Article H x W x D in cm Order no. Plinth for lowboards Auminium colour 8.8 cm high 4.5 cm high hcl. 0.7 cm high legs) NEW Article H x W x D in cm	Height: 16.0 cm Width: 102.3 cm Depth: 44.8 cm Usable inside dims. behind flap: Height: 34.5 cm Width: 102.3 cm Depth: 44.8 cm Lowboard 2R 38.4 x 210 x 52 3461 / 3462 as illustr. / vice versa - - Plinth 4.5 x 140 x 52 4.5 x 2	nt: front NEW Remote for LED type 333 Article Order n Legs f	control lamps: 33 - no. for lowboards, gla	This luminaire classes $A++t$ for 70 cm wide glass fm 3140 iss bonnet Set of 5	fitting is pos	ED lamps of the energy not be changed in the 2 V 5 behind glass front or 105 cm wide glass front, 4.6 3105 Usable inside dims. per compartment: Height: 15.2 cm Width: 68.7 cm Depth: 37.2 cm Max. load: 60 kg Glass bonnet 16 x 140 x 37.3
40.2 cm high ncl. 1.8 cm high legs) nfrared repeater set or lowboards: ype 7777 - Article H x W x D in cm Order no. Plinth for lowboards Numinium colour 8.8 cm high 4.5 cm high ncl. 0.7 cm high legs) NEW Article H x W x D in cm Order no.	Height: 16.0 cm Width: 102.3 cm Depth: 44.8 cm Usable inside dims. behind flap: Height: 34.5 cm Width: 102.3 cm Depth: 44.8 cm Lowboard 2R 38.4 x 210 x 52 3461 / 3462 as illustr. / vice versa Plinth 4.5 x 140 x 52 3146 32	nt: front NEW Remote for LED type 333 Article Order 1 Legs f 10 x 52 10 x 52 Crder n -	Control lamps: 33 - no. for lowboards, gla	This luminaire classes $A++ t$ for 70 cm wide glass for 3140 - iss bonnet Set of 5 U Legs (set of 1 8.6 x 9.2 x 2. 3400 -	fitting is pos	ED lamps of the energy not be changed in the 2V s behind glass front or 105 cm wide glass front or 105 cm wide glass front, 4.6 3105 Usable inside dims. per compartment: Height: 15.2 cm Width: 68.7 cm Depth: 37.2 cm Max. load: 60 kg Glass bonnet 16 x 140 x 37.3 3452
40.2 cm high ncl. 1.8 cm high legs) nfrared repeater set or lowboards: ype 7777 - Article H x W x D in cm Order no. Plinth for lowboards Numinium colour 8.8 cm high 4.5 cm high ncl. 0.7 cm high legs) NEW Article H x W x D in cm Order no. Cover shelves	Height: 16.0 cm Width: 102.3 cm Depth: 44.8 cm Usable inside dims. behind flap: Height: 34.5 cm Width: 102.3 cm Depth: 44.8 cm Lowboard 2R 38.4 x 210 x 52 3461 / 3462 as illustr. / vice versa Plinth 4.5 x 140 x 52 3146 32	nt: front NEW Remote for LED type 333 Article Order n Legs f	Control lamps: 33 - no. for lowboards, gla	This luminaire classes $A++ t$ for 70 cm wide glass from 3140 - iss bonnet Set of 5 Legs (set of 1 8.6 x 9.2 x 2.1 3400 - Optional glass cover shee	fitting is pos	ED lamps of the energy not be changed in the 2 V s behind glass front or 105 cm wide glass front, 4.6 3105 Usable inside dims. per compartment: Height: 15.2 cm Width: 68.7 cm Depth: 37.2 cm Max. load: 60 kg Glass bonnet 16 x 140 x 37.3 3452
40.2 cm high ncl. 1.8 cm high legs) nfrared repeater set or lowboards: ype 7777 - Article H x W x D in cm Order no. Plinth for lowboards Numinium colour 8.8 cm high 4.5 cm high ncl. 0.7 cm high legs) NEW Article H x W x D in cm Order no. Cover shelves	Height: 16.0 cm Width: 102.3 cm Depth: 44.8 cm Usable inside dims. behind flap: Height: 34.5 cm Width: 102.3 cm Depth: 44.8 cm Lowboard 2R 38.4 x 210 x 52 3461 / 3462 as illustr. / vice versa Plinth 4.5 x 140 x 52 3146 32	nt: front NEW Remote for LED type 333 Article Order 1 Legs f 10 x 52 10 x 52 Crder n -	Control lamps: 33 - no. for lowboards, gla	This luminaire classes $A++ t$ for 70 cm wide glass for 3140 - iss bonnet Set of 5 U Legs (set of 1 8.6 x 9.2 x 2. 3400 -	fitting is pos	ED lamps of the energy not be changed in the 2 V s behind glass front or 105 cm wide glass front, 4.6 3105 Usable inside dims. per compartment: Height: 15.2 cm Width: 68.7 cm Depth: 37.2 cm Max. load: 60 kg Glass bonnet 16 x 140 x 37.3 3452
40.2 cm high ncl. 1.8 cm high legs) nfrared repeater set or lowboards: ype 7777 - Article H x W x D in cm Order no. Plinth for lowboards Numinium colour 8.8 cm high 4.5 cm high ncl. 0.7 cm high legs) NEW	Height: 16.0 cm Width: 102.3 cm Depth: 44.8 cm Usable inside dims. behind flap: Height: 34.5 cm Width: 102.3 cm Depth: 44.8 cm Lowboard 2R 38.4 x 210 x 52 3461 / 3462 as illustr. / vice versa Plinth 4.5 x 140 x 52 3146 32	nt: front NEW Remote for LED type 333 Article Order 1 Legs f 10 x 52 10 x 52 Crder n -	Control lamps: 33 - no. for lowboards, gla	This luminaire classes $A++ t$ for 70 cm wide glass from 3140 - iss bonnet Set of 5 Legs (set of 1 8.6 x 9.2 x 2.1 3400 - Optional glass cover shee	fitting is pos	ED lamps of the energy not be changed in the 2 V s behind glass front or 105 cm wide glass front, 4.6 3105 Usable inside dims. per compartment: Height: 15.2 cm Width: 68.7 cm Depth: 37.2 cm Max. load: 60 kg Glass bonnet 16 x 140 x 37.3 3452
40.2 cm high Icl. 1.8 cm igh legs) Ifrared repeater set or lowboards: ype 7777 - Article H x W x D in cm Order no. Iinth for lowboards luminium colour 8 cm high 1.5 cm high 1.5 cm high Icl. 0.7 cm igh legs) NEW Article H x W x D in cm Order no. Sover shelves	Height: 16.0 cm Width: 102.3 cm Depth: 44.8 cm Usable inside dims. behind flap: Height: 34.5 cm Width: 102.3 cm Depth: 44.8 cm Lowboard 2R 38.4 x 210 x 52 3461 / 3462 as illustr. / vice versa Plinth 4.5 x 140 x 52 3146 32	nt: front NEW Remote for LED type 33: Article Order 1 Legs f 10 x 52 t16 	Control lamps: 33 - no. for lowboards, gla	This luminaire classes $A++ t$ for 70 cm wide glass from 3140 - iss bonnet Set of 5 Legs (set of 1 8.6 x 9.2 x 2.1 3400 - Optional glass cover shee	fitting is pos	ED lamps of the energy not be changed in the 2 V s behind glass front or 105 cm wide glass front, 4.6 3105 Usable inside dims. per compartment: Height: 15.2 cm Width: 68.7 cm Depth: 37.2 cm Max. load: 60 kg Glass bonnet 16 x 140 x 37.3 3452
40.2 cm high Icl. 1.8 cm igh legs) Infrared repeater set or lowboards: ype 7777 - Article H x W x D in cm Order no. Ilinth for lowboards luminium colour .8 cm high I.5 cm high	Height 16.0 cm Width: 102.3 cm Depth: 44.8 cm Usable inside dims. behind flap: Height: 34.5 cm Width: 102.3 cm Depth: 44.8 cm Lowboard 2R 38.4 x 210 x 52 3461 / 3462 as illustr. / vice versa Plinth 4.5 x 140 x 52 3146 32 - Optional wooden cov	nt: front NEW Remote for LED type 33: Article Order 1 Legs f 10 x 52 t16 	Control lamps: 33 - no. Tor lowboards, gla	This luminaire classes $A++ t$ for 70 cm wide glass for 3140 - iss bonnet Set of 5 E Legs (set of 1 8.6 x 9.2 x 2. 3400 - Optional glass cover she white or silk grey. Please	fitting is pos	ED lamps of the energy not be changed in the 2V s behind glass front or 105 cm wide glass front or 105 cm wide glass front, 4.6 3105 - Usable inside dims. per compartment: Height: 15.2 cm Width: 68.7 cm Depth: 37.2 cm Max. load: 60 kg Glass bonnet 16 x 140 x 37.3 3452 - of rear-lacquered glass red version clearly in the
40.2 cm high hcl. 1.8 cm igh legs) hfrared repeater set or lowboards: ype 7777 - Article H x W x D in cm Order no. Plinth for lowboards Juminium colour 4.5 cm high 4.5 cm high hcl. 0.7 cm igh legs) NEW Article H x W x D in cm Order no. Cover shelves	Height 16.0 cm Width: 102.3 cm Depth: 44.8 cm Usable inside dims. behind flap: Height: 34.5 cm Width: 102.3 cm Depth: 44.8 cm Lowboard 2R 38.4 x 210 x 52 3461 / 3462 as illustr. / vice versa Plinth 4.5 x 140 x 52 3146 32 - Optional wooden cov	nt: front NEW Remote for LED type 333 Article Order 1 Legs f 10 x 52 10 x 52 16 - ver shelf for lowboards in co	Control lamps: 33 - no. Cor lowboards, gla	This luminaire classes $A++ t$ for 70 cm wide glass for 3140 - iss bonnet Set of 5 E Legs (set of 1 8.6 x 9.2 x 2. 3400 - Optional glass cover she white or silk grey. Please	fitting is pos	ED lamps of the energy not be changed in the 2V s behind glass front or 105 cm wide glass front or 105 cm wide glass front, 4.6 3105 - Usable inside dims. per compartment: Height: 15.2 cm Width: 68.7 cm Depth: 37.2 cm Max. load: 60 kg Glass bonnet 16 x 140 x 37.3 3452 - of rear-lacquered glass red version clearly in the

L/R = Door hinge left/right

Ε **Carcase versions** Front versions White lacquer High-gloss white lacquer High-gloss silk grey lacquer Core walnut NEW Silk grey lacquer NEW 3 drawers; 1 door 6 drawers 2 doors; 3 drawers Sideboards 4R 6 drawers 76.8 cm high (78.6 cm high incl. 1.8 cm high legs) NEW NEW NEW Article H x W x D in cm Sideboard 4R 76.8 x 175 x 42 31711 / 31712 76.8 x 175 x 42 76.8 x 210 x 42 76.8 x 210 x 42 Order no. 31701 / 31702 32105 39325 as illustr. / vice versa as illustr. / vice versa Fitted shelf for **Plinth for sideboards** Aluminium colour sideboards

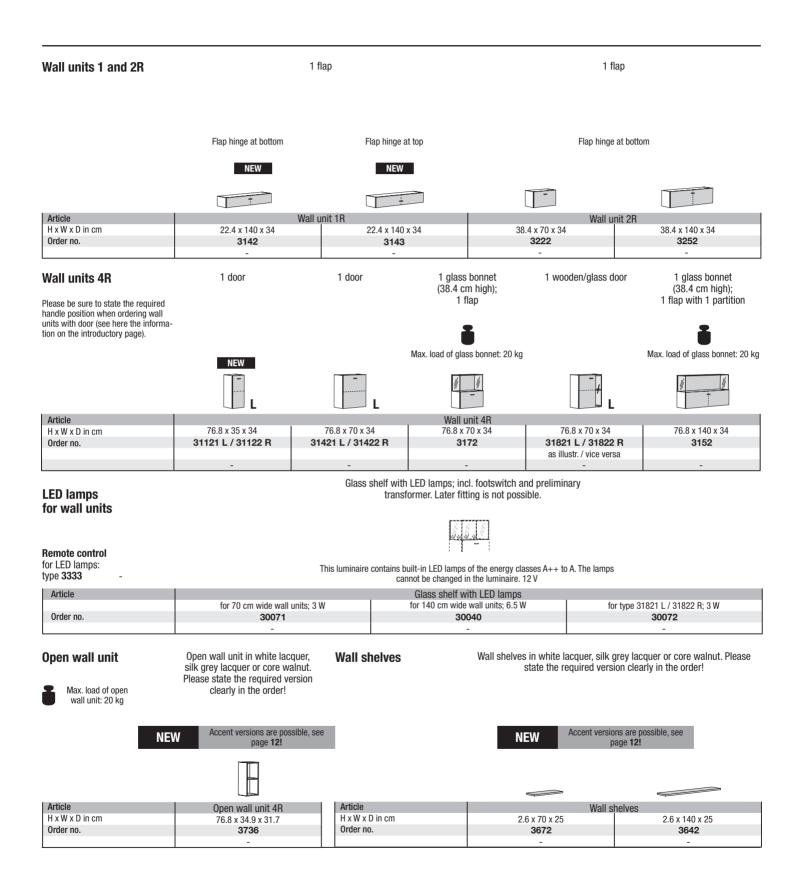
3.8 cm high (4.5 cm high incl. 0.7 cm high legs) NEW				
Article	Pli	nth	Article	Fitted shelf
H x W x D in cm	4.5 x 175 x 42	4.5 x 210 x 42	H x W x D in cm	1.6 x 66.6 x 37.7
Order no.	3174	3214	Order no.	3702
	-	-		-

Cover shelves for sideboards

Optional wooden cover shelves for sideboards in core walnut.

Optional glass cover shelves for sideboards of rear-lacquered glass, white or silk grey. Please state the required version clearly in the order!

Article	Wooden cover shelf		Glass co	ver shelf
H x W x D in cm	1.5 x 140 x 42 1.5 x 210 x 42		0.8 x 140 x 42	0.8 x 210 x 42
Order no.	3085	3015	3087	3017
	-	-	-	-



Accent units

Assembly units 8R	1 glass bonnet (38.4 cm high); 1 wooden/glass door	Accent assembly unit 8R Carcase / front
153.6 cm high (155.4 cm high incl. 1.8 cm high legs)	Max. load of glass bonnet: 20 kg	White lacquer / High-gloss white lacquer NEW Silk grey lacquer / High-gloss silk grey lacquer NEW Teal blue lacquer / High-gloss teal blue lacquer NEW Ruby red lacquer / High-gloss ruby red lacquer
		Glass bonnets of stained glass, rear wall of glass bonnets in carcase version. Colour combinations within individual units are not possible.
Article	Assembly unit 8R	
H x W x D in cm	153.6 x 70 x 42	
Order no.	38821 L / 38822 R	
Lamps for as- sembly units	Glass shelf with LED lamps; incl. footswitch and preli- minary transformer. Later fitting is not possible.	ц
	<u> <u> </u></u>	
Remote control for LED lamps: type 3333 -	This luminaire contains built-in LED lamps of the energy classes A++ to A. The lamps cannot be changed in the luminaire. 12 V	
Article	Glass shelves with LED lamp	
Order no.	for type 38821 L / 38822 R; 3 W	
	30070	
	•	
Open unit 8R, open wall unit 4R, wall shelves	open open	Accent units open unit 8R, open wall unit 4R, wall shelves
	Max. load of open wall unit: 20 kg	White lacquer NEW Silk grey lacquer NEW Teal blue lacquer NEW Ruby red lacquer
		Core walnut
Article	Assembly unit 8R Open wall unit 4R	Wall shelves
H x W x D in cm	153.6 x 35 x 39.7 76.8 x 34.9 x 31.7	2.6 x 70 x 25 2.6 x 140 x 25
Order no.	3182 3736	3672 3642
L	<u> </u>	

Dining tables and chairs: see now! dining type list. Wardrobes: see now! wardrobes type list. Beds: see now! sleeping type list.

Sketch raster for the now! no.14 range

Please superimpose unlined paper and write firmly. In order to avoid slipping, use 2 paper clips or fold the edge of the drawing sheet.

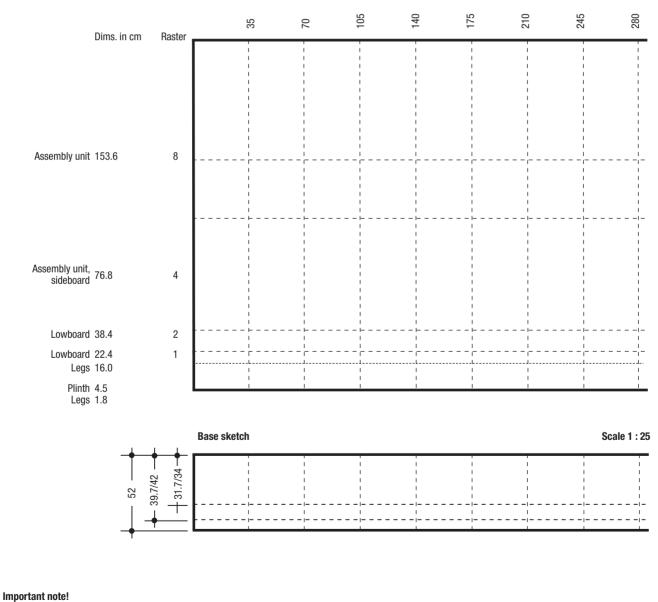
Check list

1.) Do the sketch and the order match? Do the dimensions and the sketch match the type number? Are all type numbers correctly stated in the sketch? Can one see the position of door hinges?

Are all type numbers correct? Have you perhaps confused price and type numbers?
 In combinations of wooden, lacquer and high-gloss lacquer versions: is it clear which units are to be delivered in which version?

4) Are all accessories such as fitted glass shequer versions, is relear what units are to be units are to be units of what what version?
 5) Is this an additional order? If so, when was the original order? If possible, include a sketch on which the existing and new units are clearly marked.

Please also remember the planning notes on the introductory pages!



Please do not forget to include the following details with each order. This avoids time-consuming correspondence and unnecessary delays in delivery.

Version(s)	Customer	Date	Commission

Important notes on including lighting

In all now! ranges lighting with manual switches may only be included on furniture units (e.g. the top LED lamp for wardrobes) or in open compartments, open carcases or behind clear glass fronts or fronts with a clear glass panel (e.g. the light strip with LED lamps). It is not possible to include lighting behind non-transparent fronts (e.g. wood, lacquer, high-gloss fronts or fully rear-lacquered glass fronts).

Remote control set

Remote control set

(only possible with lamps with LED technology)

The lamps are normally operated by an external footswitch. As an alternative we can also provide a **remote control unit**, which is charged extra. The remote control unit incorporates a transmitter with which you can switch all the LED lamps on and off (max. 6 lamps / max. 15 W). The footswitch is omitted when a remote control unit is included.

The remote control set consists of:

- 1 transmitter
- 1 receiver
- 1 LED EVG 12 V DC/15 W

	-
Article	Remote control
	Set for LED lamps
Order no.	3333

IR repeater set

IR repeater set

Infrared signal transmission set for operating media units behind wooden/high-gloss fronts. You can operate as many media units as you like in one compartment with one set. The following applies:

- At least 4 cm distance between unit and front
- One set must be used for each compartment
- The transmitter must be placed in the immediate vicinity of the receiver eye of the media unit
- High-frequency signals cannot be transmitted

The IR repeater set consists of:

- 1 receiver eye (ø 3.0 cm) incl. standing bracket (4.2 x 5.5 x 3.0 cm)
- 1 electric transmitter
- 1 plug EVG 12 V

· Cable clamps

V

Article Infrared repeater set for lowboards (1 set per compartment) Order no. 7777

NEW Cable aperture assembly set

Cable aperture assembly set

Cable aperture assembly set for fitting cable apertures on site in cover shelves, carcases, centre partitions and rear walls in wood/lacquer/high-gloss lacquer versions. The cable aperture drill bit can be used with all standard power drills.

The cable aperture assembly set consists of:

- 1 cable aperture drill bit (Ø 60 mm)
- 3x cable aperture type K3 (aluminium colour)

Please be sure to follow the information and notes in the assembly instructions!

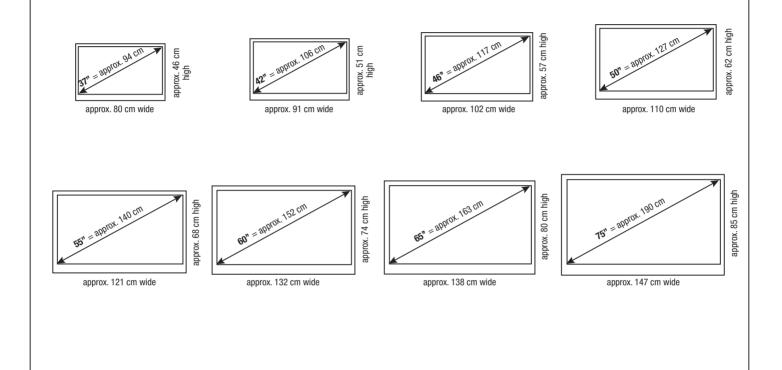
Article	Cable aperture assembly set
Order no.	1111
	-

Flatscreen TV sizes overview

Flatscreen TV sizes overview

These schematic drawings are only for purposes of orientation as to how high and wide flatscreen TV's with different screen diagonal measurements are. The sizes depicted below are however only approximate and vary according to the manufacturer.

On the basis of the sizes you can estimate approximately how wide a lowboard for example has to be so that the flatscreen TV does not protrude at the sides.



Flap hinge

Flap hinge If not otherwise marked in the type list, all the units with a flap have the flaps hinges at the bottom.

Wall units in general

Important notes:

Generally speaking, you as a dealer/qualified fitter are responsible for the correct wall mounting of the units. That is why wall mounting should only be carried out by properly trained and qualified fitters. hülsta supplies materials for mounting units on walls for nearly all the units and which should be used for safety and for constructional reasons. The assembly materials supplied by hülsta (plugs, screws) are only suitable for fitting components on to concrete in firmness class C12/15.

For other materials (please see next page) we provide you with an assembly mortar set as an extra order. Please note that this assembly mortar set is also only suitable for the materials listed in the materials table. If walls are made up of other materials (e.g. plastered or lighter wall materials), one should use another method of mounting better suited to the load on site. Please note that if the units are not mounted properly on the wall, there is a risk of the units falling down or tipping over – especially when alternative mounting materials acquired on site have been used.

For the reasons stated above it is absolutely essential to enquire about the composition of any walls before signing any contracts.

Further notes:

If 2 - 8 Raster (assembly) units are included as wall units, a maximum load per unit of 40 kg must not be exceeded for reasons of stability!

The wall units can only be fitted on absolutely solid walls. Light masonry is not suitable for this purpose.

If (assembly) units are stacked on top of one another, a wall bracket must be ordered for each stacked unit.

For each project please remember to leave a 2.0 cm gap at the top to be able to mount units.

Maximum loads

Maximum loads

Max. load of wooden and glass (fitted) shelves (up to 70.5 cm wide) and drawers: 25 kg

Max. load of wooden and glass (fitted) shelves (between 70.5 and 105.7 cm wide): 15 kg

Max. load of wooden and glass (fitted) shelves (from 105.7 cm wide): 10 kg

Max. load of cover shelves: 35 kg per metre length for floor units.

Please also note any maximum loads which may be stated in the type list for the individual units!

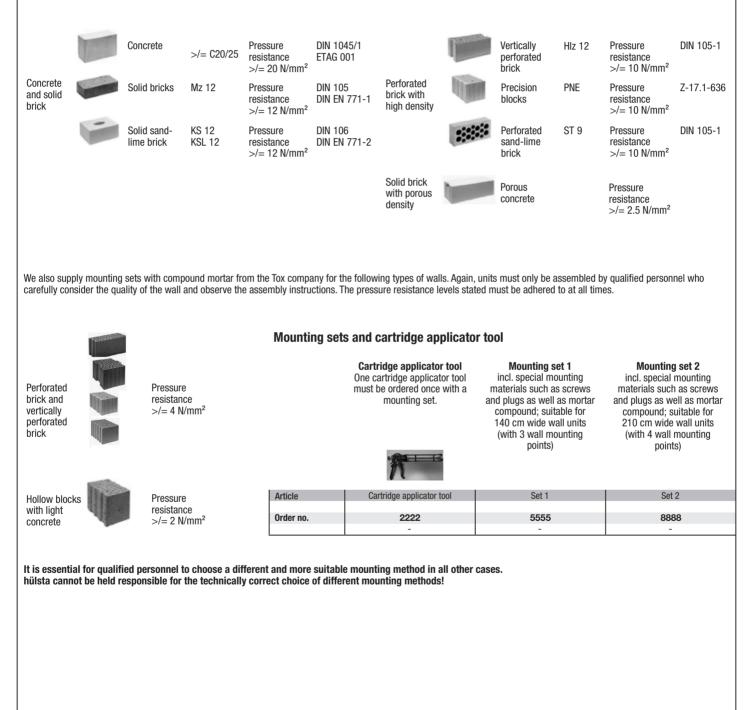
Wall composition / assembly instruction

Important notes:

The quality of the wall must be checked carefully by qualified personnel before assembly takes place.

Units must only be assembled by qualified personnel who carefully observe the assembly instructions.

The plastic plugs with the type number PSD-SL 8x90 from the Tox company which are supplied by hülsta are suitable when the quality of the wall and the pressure resistance levels comply with the table below. Under no circumstances can units be fitted on light masonry.



now! no.14

Stand: E 1.2019

Design and concept legally protected, subject to error and alterations to construction, colour and materials by way of technological progress. © Copyright by hülsta · Imprimé en Allemagne · Printed in Germany

hülsta-werke · Karl-Hüls-Straße 1 · D-48703 Stadtlohn Tel. +49 (0) 2563 / 86-0 · Fax +49 (0) 2563 / 86-1000 www.now.huelsta.com

